



ENERGY ACCOUNT REVIEW

Prepared by Anne Armansin 16/02/2020

Hello XXXX,

Thanks for seeking our assistance with your energy account issues. We've reviewed the last four accounts from 15 December 2018 – 17 December 2019 and considered your seasonal and average daily electricity consumption for both general light and power and off-peak hot water; energy charges; fees and discounts seeking ways for you to save.

Origin have been most generous in assisting you - applying a special credit of -\$443.45 to the first account and increasing your discounts from 0% to 16% then 28% off usage guaranteed. We've compared your current deal with the latest Origin offers and are happy to report your current deal is more attractive (by about \$17 pf, based on current consumption values).

Over the last 12 months we calculate your annual electricity consumption to have been a total of 8454 kWh, which is about 25% more than other households in your postcode.*

As we've discussed details of some of your appliances, included in this review is both general and tailored energy efficiency advice and usage cost estimations.

Kind Regards

Email:

change or shortly before your current market deal expires.

Anne

*ENERGEX average household consumption data (as at 1 April 2019) for your postcode 4115 was 6426 kWh / pa (6520 households)

Account holder: energy retailer:
Address: Account number:
Contact No. NMI:

Energy Plan: Standard Retail Contract till 27/2/19

Daily Saver Choice from 28/2/19 ending 27 /2/ 2020 (16% of usage guaranteed) 31/5/19 Guaranteed usage discount 28%

Account Review : 16-Feb-20

Prepared by Anne Armansin

anne@energyaid.com.au

Energy Consultant

Ph: 3714 6300

_	31/3/15 dual-intected dauge discount 20% Account Neview .														10-1-00-20														
Tariff 11 (peak				oeak)	Tariff 31 (Night Rate)									conce	concessions discounts				Base Re	bate, Tar	bate, Tariff Rates, Supply Charges (Ex GST)								
in	formatio	n from b	illing reco	ords							ave kW	h/day	l	ch	arges :	Ş			credits			totals					T31		
																supply					new			QLD			(off-peak		
actua	ı														supply	charge		Origin		QLD govt	charges			Govt	T11		/ hot water)		
/est				No.						total					charge	OFF		Loyalty		elec	and			rebate \$	(peak) cost	supply	cost	supply ch/\$	
read	date	from	to	Days	from	to	total kWh	from	to	kWh	T11	T31	T11	T31	PEAK	PEAK	TOTAL	Credit	Discount	rebate	credits\$	GST	TOTAL	/ day	\$/kVh	ch / \$day	\$/kVh	day	notes
actua	19/03/19	15/12/18	18/03/19	94	74455	75920	1465	33905	34687	782	15.6	8.3	\$354.53	\$121.84	\$105.96	\$2.56	\$584.89	-\$39.05	-\$15.46	-\$79.80	\$450.58	\$45.06	\$495.64	-\$0.85	\$0.24	\$1.13	\$0.16	\$0.03	
actua	19/06/19	19/03/19	18/06/19	92	75920	77055	1135	34687	35333	646	12.3	7.0	\$274.67	\$100.65	\$103.72	\$2.51	\$481.55		-\$69.38	-\$78.10	\$334.07	\$33.41	\$367.48	-\$0.85	\$0.24	\$1.13	\$0.16	\$0.03	
actua	19/09/19	19/06/19	18/09/19	92	77055	78712	1657	35333	36269	936	18.0	10.2	\$441.09	\$160.41	\$114.08	\$2.75	\$718.33		-\$168.42	-\$85.91	\$464.00		\$464.00	-\$0.93	\$0.27	\$1.24	\$0.17	\$0.03	GST inclusive pricing
actua	18/12/19	19/09/19	17/12/19	90	78712	80008	1296	36269	36875	606	14.4	6.7	\$345.00	\$103.86	\$111.60	\$2.69	\$563.15		-\$125.68	-\$84.04	\$353.43		\$353.43	-\$0.93	\$0.27	\$1.24	\$0.17	\$0.03	
			TOTALS	368			5553			2970	15.1	8.1	\$1,415,29	\$486.76	\$435.36	\$10.51						\$78.47							

Disclaimer: This work is to be used as a guide only. It is a representation of information provided by your energy provider. Its purpose is to demonstrate your usage patterns, energy charges, discounts and rebates applied, and payments made over time. The calculation of average costs are based on calculated average daily consumption values (kWh) with current tariff, supply, discount and rebate rates applied to assist you when budgeting to pay money towards your future energy accounts each time you receive your regular income.

PLEASE BE AWARE you will be liable for extra monies payable due to an increase in energy consumption or billing rates. WE recommend this work be reviewed each July after energy rates

Billing data analysis

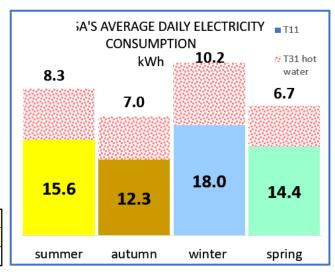
from	to	previous balance	payments	new charges	extra credits	account balance
15/12/18	18/03/19	\$667.45	-\$224.00	\$495.64	-\$443.45	\$495.64
19/03/19	18/06/19	\$495.64	\$0.00	\$367.48	-\$50.00	\$813.12
19/06/19	18/09/19	\$813.12	-\$720.00	\$464.00		\$557.12
19/09/19	17/12/19	\$557.12	-\$165.00	\$353.43		\$745.55

average fortnightly costs														
period	T11	T31	supply	TOTAL										
fortnight	\$56.24	\$19.36	\$17.78	\$93.38										
discount 28% off usage	-\$15.75	-\$5.42												
TOTALS AFTER DISCOUNT	\$40.49	\$13.94	\$17.78	\$72.21										
ELEC REBATE				-\$13.07										
TOTALS AFTER ELEC REBATE				\$59.14										

AVEI	T11 RAGE kW	T31 hot water 'h/day
summer	15.6	8.3
autumn	12.3	7.0
winter	18.0	10.2
spring	14.4	6.7
average	15.1	8.1

	estimations average cost per \$*													
No. days	day	fortnight	month	quarter										
14	\$4.22	\$59.14	\$128.49	\$385.46										

^{*} based on ave daily consumption



ave kWh/day

	,															ave kv	vn/day										
	Deal comparison guide								www.energymadeeasy.gov.au consumption				ion guide			peak	hot water										
		a's con	a's consumption						No pool						summer	15.6	8.3	s <mark>.3</mark>									
		a s consumption				total				No. people in home				autumn	12.3	7.0											
	T11		T31	T31	T31	T31	T31	T31	T31	T33	aff poak 1 - yez	kWh				1	2 - 3	4 - 5 +			winter	18.0	10.2	est \$ savings pe			er
	per day	15.1	8.1		1	23				low	medium	high			spring	14.4	6.7		1	fortnight							
	per year	5508	2946	0	1	8454			kWh/day	8.5	13.4	20			average	15.1	8.1	keepii	ng curre	nt deal	\$17						
	unt offer code ARANTEED																	QLD Gov / day \$0.93	per ftn								
					rate	s inclu	sive of	GST	annu	al costs	inclusive	ation	estim	nated co	sts over	time fo	or budge	eting									
											T:	11	Т3	1			total			per fortnight							
nergy			1	ount off nce price	daily supply	T11	T31	off peak meter fee	daily s	upply	Peak - usage at all times		7a (Super Ed		total per	total	per fort	total per	total	after QLD govt							
tailer	Plan ID	deal Name	supply	usage	/ day	/ kWh	/ kWh	/ day	/ day	discount	/ kWh	discount	/ kWh	discount			night		day	rebate							
		current deal	0.00	-0.28	\$1.24	\$0.27	\$0.17	\$0.03	\$452.61	\$0.00	\$1,466.16	-\$410.52	\$504.85	-\$141.36	\$1,884	\$471	\$72	\$36	\$5	\$59							

Disclaimer: This work is to be used as a guide only. It is a representation of information provided by your energy provider. Its purpose is to demonstrate your usage patterns, energy charges, discounts and rebates applied, and payments made over time. The calculation of average costs are based on calculated average daily consumption values (kWh) with current tariff, supply, discount and rebate rates applied to assist you when budgeting to pay money towards your future energy accounts each time you receive your regular income.

PLEASE BE AWARE you will be liable for extra monies payable due to an increase in energy consumption or billing rates. WE recommend this work be reviewed each July after energy rates change or shortly before your current market deal expires.

EVERAGE DAILY ELECTRICITY CONSUMPTION kWh 10.2 8.3 6.7 18.0 15.6 14.4 12.3 summer autumn spring



Hot water system

Between 5kWh (SUMMER) - 8 kWh (WINTER) /day

ADVICE FOR MELISSA:

- . LIMIT SHOWER TIME to 4 MINS
- . FIT LOW FLOW SHOWER N TAP FITTINGS
- . WASH IN COLD WATER



Portable space heating

Up to 2.4 kW/hr Cost - \$0.46 / hr

ADVICE FOR MELISSA:

- . Use air con to heat in winter OR
- . Portable electric throw rugs (.15kW max)
- . Wear warm clothes don't use a heater

household appliance usage and cost estimations



Haier air con – 8 kW

Use - 2.4 kW / hour Cost - \$0.46 per hour (after disc) NB: may rise to \$0.55 per hour if cooling to low temperatures



Hisense Fridge

Use - 1.65 kWh Cost - \$0.32 per day



Lighting

Between 1.2 kWh - 2.2 kWh/day Cost - \$0.23 - \$0.42 / day



Use 4.75 kWh / load Cost - \$0.91 per load



F & P Top Load Washer

Use hot wash - 1.4 kWh / load Cost hot wash - \$0.26 per load NB: also 26L hot water

Use cold wash - .15 kWh/load Cost cold wash - \$0.03 / load NB: total water use 51L



Vacuum







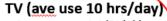
VCR/DVD

Combined use of the above appliances contribute to around 2% annual household



Stereo





Approx use - 1.1 kWh/day Approx cost - \$0.21



X Box 1

Game play - 0.137 kWh/hr cost - \$0.02 / hr

PS4

Game play - 0.112 kWh/hr cost - \$0.02 / hr



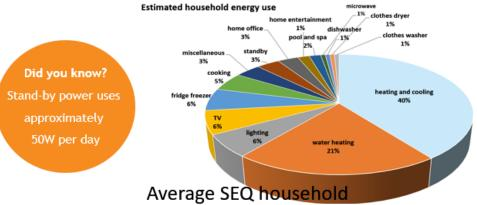
©Anne Armansin M. 0407 623 079

16/2/2020 E. anne@energyaid.com.au



change or shortly before your current market deal expires.

St Vincent de Paul Society QUEENSLAND good works



Disclaimer: This work is to be used as a guide only. It is a representation of information provided by your energy provider. Its purpose is to demonstrate your usage patterns, energy charges, discounts and rebates applied, and payments made over time. The calculation of average costs are based on calculated average daily consumption values (kWh) with current tariff, supply, discount and rebate rates applied to assist you when budgeting to pay money towards your future energy accounts each time you receive your regular income. PLEASE BE AWARE you will be liable for extra monies payable due to an increase in energy consumption or billing rates. WE recommend this work be reviewed each July after energy rates